

### 500 N. Cannon Ave | Lansdale | PA



### **PROPERTY HIGHLIGHTS**

- Industrial building of approximately 12,500 square feet.
- Approximately 5,000 square feet available.
- 16' clear ceiling.
- One (1) tailgate loading dock with 8' x 8' motorized door.
- Located in Lansdale Borough with convenient access to routes 309/Bethlehem Pike, 63/Welsh Road, and the Lansdale Interchange of the Pennsylvania Turnpike/Northeast Extension.
- Walking distance to SEPTA Lansdale Station offering regional rail service to Center City Philadelphia.

# Commercial Real Estate Services

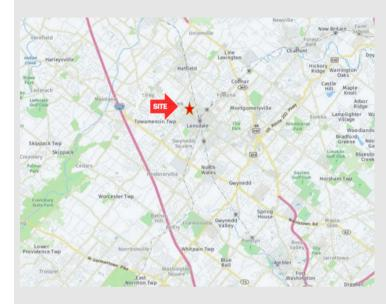




SitusProperties.com 215-886-9400

## 500 N. Cannon Ave | Lansdale | PA







#### **Commercial Real Estate Services**

SitusProperties.com 215-886-9400